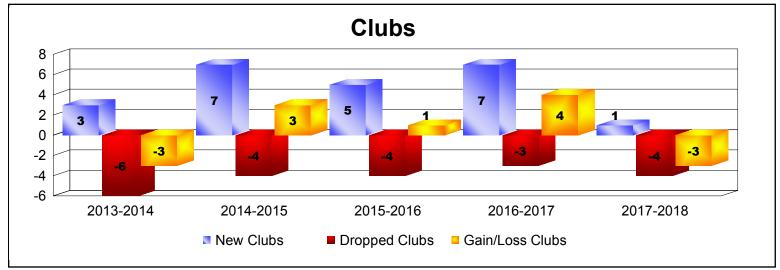
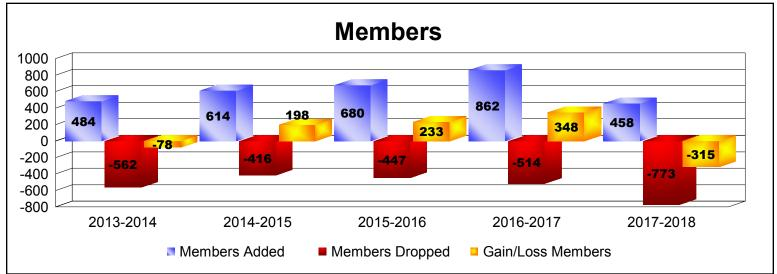
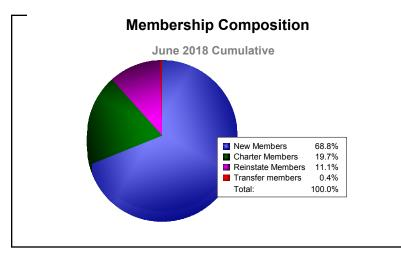
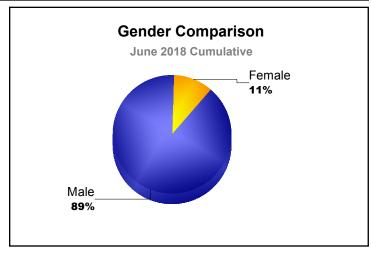
District 324A3 As of June 2018 Cumulative

Year	New Clubs	Dropped Clubs	Gain/ Loss Clubs	New Members	Charter Members	Reinstate Members	Transfer Members	Total Member Added	Total Members Dropped	Gain/ Loss Members
2013-2014	3	-6	-3	357	85	32	10	484	-562	-78
2014-2015	7	-4	3	423	182	6	3	614	-416	198
2015-2016	5	-4	1	517	111	42	10	680	-447	233
2016-2017	7	-3	4	647	177	30	8	862	-514	348
2017-2018	1	-4	-3	315	90	51	2	458	-773	-315
Average	5	-4	0	452	129	32	7	620	-542	77









MBR0065 Page 1 of 1 8/27/2018 9:23:33AM